

## Vishay Tedea-Huntleigh

# **Damped Load Cells for Rotary Filling Machines**



#### **FEATURES**

- Capacities: 3kg, 17lbs, 23lbs
- Stainless Steel Construction
- · Insensitive to rotary dynamic forces
- Single Point Performance
- Rotary speed to 13rpm at 1m radius
- Sealed wash down configuration

### **DESCRIPTION**

The 1430 is uniquely designed to reduce weighing errors resulting from dynamic forces occurring on rotary liquid filling machines. The 1430 will provide high weighing accuracies when operated over a range of 0 to 13 rpm at a mounting location up to 1 meter radius.

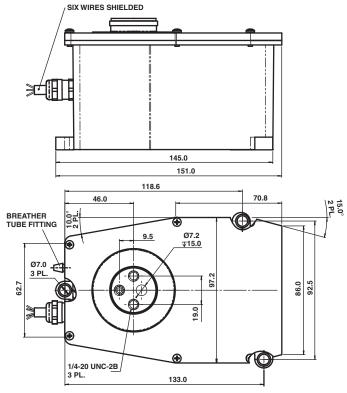
The sealed stainless steel construction of the model 1430 provides safe operation in applications subjected to caustic or heavy wash down environments. The rugged construction provides significant overload protection both in the weighing axis as well as against side loading. Side loads, such as occurring in bottle jams of up to 300 kg, have been applied to units with no significant zero change.

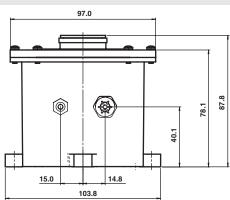
The 1430 features adjustable viscous damping for shorter settling times and for faster machine cycles.

### **APPLICATIONS**

· Rotary filling machines

### **OUTLINE DIMENSIONS** in millimeters





# Vishay Tedea-Huntleigh Damped Load Cells for Rotary Filling Machines

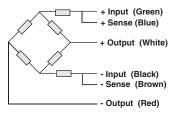


### **SPECIFICATIONS**

PARAMETER	VALUE	UNIT
Rated capacity-R.C.	3	kg
Rated capacity-R.C.	17, 23	lb
VT Accuracy class	C1	
Maximum no. of intervals (n)	1000	
Rated output-R.O.	2	mV/V
Rated output tolerance	0.3	±mV/V
Zero balance 3kg:	-0.6000±0.0500	mV/V
(3kg std.), 17lb, 23lb:	±0.2000	111 77 7
Total static error at room temperature per OIML	0.03	±% of R.O.
Dynamic error: speed range of 0 to 15rpm,	0.04	±% of the static reading
rotational radius of 1m, load placed on	0.04	at same load
platform located 14cm above top surface of		
load-cell & connected by 3/4" or 20mm dia.		
	0.05	±% of load
Creep & Zero return (30 min.)	0.05	
Temperature effect on zero	0.010	±% of R.O./°C
Temperature effect on output	0.003	±% of load/°C
Temperature range, compensated	+5 to +40	°C
Temperature range, safe	-30 to +70	°C
Maximum safe static overload, positive	160**	% of R.C.
Maximum safe static overload, negative	-120	% of R.C.
Ultimate static overload (central loading)	300	% of R.C.
Excitation, recommended	10	Vdc or Vac rms
Excitation, maximum	15	Vdc or Vac rms
Input impedance	415±15	Ohms
Output impedance	350±3	Ohms
Insulation resistance	>2000	Mega-Ohms
Cable type	6 wire, 26 AWG, shielded, PVC jacket	
Cable length	6	m
Construction	Aluminum sensor enclozed in, stainless steel, box	
Damping	Internal silicone fluid damping*	

Silicone fluid is shipped separately from load cell, dozed in syringe.
Silicone fluid is filled in cylinder before installation of load cell.

### Wiring Schematic Diagram



## **VISHAY TRANSDUCERS (VT) SALES OFFICES**

VT Americas	VMG UK	VMG Germany	VMG France
City of Industry, CA	Basingstoke	Heilbronn	Chartres
PH: +1-626-858-8899	PH: +44-125-646-2131	PH: +49-7131-3901-260	PH: +33-2-37-33-31-20
FAX: +1-626-332-3418	FAX: +44-125-647-1441	FAX: +49-7131-3901-2666	FAX: +33-2-37-33-31-29
vt.us@vishaymg.com	vt.uk@vishaymg.com	vt.de@vishaymg.com	vt.fr@vishaymg.com
VT Netherlands	VMG Israel	VT China	VT Taiwan*
Breda	Netanya	Tianjin	Taipei
PH: +31-76-548-0700	PH: +972-9-863-8888	PH: +86-22-2835-3503	PH: +886-2-2696-0168
FAX: +31-76-541-2854	FAX: +972-9-863-8800	FAX: +86-22-2835-7261	FAX: +886-2-2696-4965
vt.nl@vishaymg.com	vt.il@vishaymg.com	vt.prc@vishaymg.com	vt.roc@vishaymg.com
			*Asia except China

<sup>\*\*</sup> Factory adjusted to 170% of R.C.



Vishay

## **Disclaimer**

All product specifications and data are subject to change without notice.

Vishay Intertechnology, Inc., its affiliates, agents, and employees, and all persons acting on its or their behalf (collectively, "Vishay"), disclaim any and all liability for any errors, inaccuracies or incompleteness contained herein or in any other disclosure relating to any product.

Vishay disclaims any and all liability arising out of the use or application of any product described herein or of any information provided herein to the maximum extent permitted by law. The product specifications do not expand or otherwise modify Vishay's terms and conditions of purchase, including but not limited to the warranty expressed therein, which apply to these products.

No license, express or implied, by estoppel or otherwise, to any intellectual property rights is granted by this document or by any conduct of Vishay.

The products shown herein are not designed for use in medical, life-saving, or life-sustaining applications unless otherwise expressly indicated. Customers using or selling Vishay products not expressly indicated for use in such applications do so entirely at their own risk and agree to fully indemnify Vishay for any damages arising or resulting from such use or sale. Please contact authorized Vishay personnel to obtain written terms and conditions regarding products designed for such applications.

Product names and markings noted herein may be trademarks of their respective owners.

Revision: 18-Jul-08

Document Number: 91000 www.vishay.com